



## Who we are

Fire, family and fairness!
Made in Germany – made for you
Milestones
Here for you!

8

Lookbook

Model selection and accessories

Our products	5
--------------	---

Form and function	1,
<b>Fire comforts</b> Lina G 30-24 Fire on demand and Fire Connects-App	10
<b>Fire fascinates</b> Lina G 36-28 Ceramic logs and LED ambient lighting	20
<b>Fire our way</b> Lina G 60-19 Full RGB LED room lighting	24
<b>Drawing us together</b> Ekko G L 60/14-19 Second burner function	28
<b>Memory lane</b> Ekko G R 60/14-19 Trust and safety	30
Nature's aesthetic gift Ekko G U 60/14-19 Interior lining	3

## Who we are!

#### Fire, family and fairness!

Our motivation is clear - fire connects - it always has, and always will. To connect humankind through the emotion and experience of fire inspires our every move. As a third-generation, privately-held family business, our 197 employees carry the torch of founder Waldemar Rokossa by continually innovating and developing timeless, high quality gas and wood fireplace appliances.










With a global footprint of 40 countries across Asia and Europe, our trade partners are united in their motivation to bring our unique Camina & Schmid fire into people's homes all over the world. To connect people across borders through the shared experience of fire drives our product innovation, and inspires us to deliver at the highest level.






## Carefully selected materials

Our diverse product range is designed and manufactured in Germany, borne of only the highest grade of carefully selected materials. Product research, prototyping and development is driven by customer demand, and attention to the finest detail is reflected in every product. Innovating with the future always in mind, our product identity is reliability and longevity.



#### Made in Germany – made for you

To design, develop and produce at home in Germany was a purposeful decision made more than twenty years ago. Since 2001, manufacturing combustion technology to the highest quality standards has shared equal footing with an industry leadership position on the social, safety and environmental standards our customers have grown to expect.







Made in Germany

Traditionally handcrafted

Who we are | Milestones | Who we are



# How we became who we are.



2003

Anna Zindler (Rokossa) becomes the Managing Director of the Camina brand.





2004

A 1920's steel factory in Rathenow, Germany is acquired and becomes production headquarters.



Marketing relaunch and expansion of the range with new products.

Camina recognized as winner of the 2017 German Brand Award.



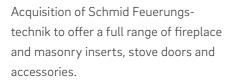
Leadership succession to Anna Rokossa. Multiple product awards and brand recognition by the PlusX Award.

2014



2007

2002



Purchase of Technologie Centrum and move to Bissendorf. Inaugural house fair and celebration of the five and ten-year anniversaries of Schmid and Camina, respectively.



2015

Farewell to company founder, Waldemar Rokossa.



2018

Merging of the two companies Camina, Schmid, to Camina & Schmid Feuerdesign und Technik GmbH & Co. KG. Anna Rokossa takes over sole management.



2022



Colin Rokossa becomes the CEO and takes over the sales management.

Who we are | Here for you! | Who we are

# Here for you!

"The most beautiful element for me is the fire." The fire and the associated emotions of a fireplace have been with me since I was a child. It is a privilege to work daily with the most beautiful and impressive element in our world – fire!

The nicest thing about the job is seeing people smiling when we turn their house into a home.

**Colin Rokossa**CEO / Head of Sales

When we press pause on the world for an evening, the fire anchors us to a space that can often frame life's most memorable moments. I look forward to sharing the Camina & Schmid story with America, and delivering an experience like no other.

"Fire is like a good friend, always worth spending time with."

**Gary K. Lindberg**Sales Manager USA








# Our Products

#### Form and function

Meeting the diverse living space needs of our customers is a top priority at Camina & Schmid. Our vision is to connect people through the experience of fire, adapting our fireplace products to each and every unique spatial situation. Every room offers different requirements in terms of form and function. Our products meet that challenge, delivering warmth and security while helping turn a house into a home.









Our Products | Lina G 30-24 | Our Products



#### Lina G 30-24

"After work, I love to come home to a lit fire and talk about the day's events. The fire is the hearth of our home – it offers a sense of place, and brings us closer together."

# Innovative technology for young and old.

### Fire comforts

The square-shaped design of the two Lina fireplaces is rooted in classic fireplace style. Its compact size offers a generously-filled firebox that invites you to linger in front of the natural flame. The Lina G 30-24 offers the smallest fireplace footprint of our range.

#### Fire on demand

The intelligent remote control is made for easy handling and simple operation of all Camina & Schmid gas fireplaces. Simply switch on the device and choose between a uniform flame display, or ECO mode – where the flame display varies dynamically, resulting in a beautiful, realistic flame that saves energy and produces less heat.








### Fire connects

Control your Camina & Schmid gas fireplace from your smart phone or tablet with the Fire Connects-App, and sit back. The app offers standard settings such as switching the fireplace on and off, to advanced settings like individualized flame display. Not only are you in control of safety and comfort, but with setting options in ECO mode you are able to fully program your personalized dynamic flame display.

#### Full control

• The colorful WiFi-App gives you full control over your fireplace. In addition to direct manual programming, you can choose from a thermostatic program and a fully programmable ECO mode for an individualized, dynamic yet efficient flame display.





To protect from curious little hands, the app even features a child lock option. Safety is of paramount importance in everything that Camina & Schmid does.

Fire relaxes and connects.

Our Products | Lina G 36-28 | Our Products

### Fire fascinates


Comfort in its purest form – an evening in front of the fireplace. Crackling embers and a cozy atmosphere – a large visible fire warms our home and our hearts. The large frameless glass and elevated hearth of the Lina G 36-28 will intensify your time in front of the fire.

#### Ceramic logs

An impressive flame pattern created by the heart of the system; unique ceramic logs designed by nature and perfected by Camina & Schmid. Featuring a high level of detail and innovative construction, the in-log Fecralloy® fibers ensure perfect air/gas mixture and flame distribution for safe combustion. We create a visually stunning fire that rivals mother nature.

#### ♣ LED ambient lighting

The LED ambient lighting simulates a bed of glowing coals. The glowing coal bed can be utilized as a soft light source when the appliance is switched off. While in use with the fireplace, the glowing coals enhance the flame image and add dimension.





#### Lina G 36-28

The world is ever-changing, but as long as we can sit by the fire, we will always be together. The aesthetics of the flame display and effect of the glowing coal bed mesmerizes us for hours on end.

The world may change, but the fire remains.

Our Products | Ceramic logs | Our Products

## **Ceramic logs**

After hand selecting real wood samples from a German forest, we apply a special in-house molding technique to cast highly detailed replica logs. Artisanal airbrush techniques with special heat-resistant paint results in ceramic log castings barely distinguishable from nature's genuine article.

#### Oak

Oak is a widely recognized wood featured in fireplaces. The deep grooves in the green-brown bark and coarse fiber structure of the split sapwood give it character. Chunky split oak logs embody strength, the fuel of a classic fire.

#### Birch

The smooth, papery bark of birch gives off a beautiful reflection of light. In contrast with a darker interior lining, depth and space are created. This space is an attention-getter, welcoming reflection.



Our Products | Lina G 60-19 | Our Products


## Fire our way

Modern meets traditional. We frame the traditional elements of fire in a modern format, with an eye on maximizing the impressive flame within a reduced firebox. Architecture and fire are here in perfect symbiosis, as room design walks hand-in-hand with the fire to a place where the soul comes to calm down and relax.

#### • Full RGB LED room lighting

Making the unconscious conscious is the journey of spiritual growth. Pay attention to how light and shadow affect your mood. Just as a lighting technician in a theater can shape your mood with light, you too can find creative ways to do this at home with Camina & Schmid fireplace lighting. Just by being aware of the role light plays in our lives, your mood will lighten. Thanks to this awareness, you can use the nourishing power of light to improve your physical, spiritual and emotional well-being.





#### Lina G 60-19

When the days are getting shorter and the cold season nears, we all need rest and warmth. It's the ideal time to focus on oneself, to recharge the body in harmony with nature and turn on the fire to relax your soul.

Warmth is a state of being.


Our Products | Full RGB LED room lighting | Our Products

## Full RGB LED room lighting


Light is the only component of the sun's electromagnetic energy visible to humans, and it has always influenced us on both conscious and unconscious levels. Humans are beings made up of physical and energy bodies, electrical beings dependent on a close relationship with light.

#### Moonlight-Feature

Camina & Schmid Moonlight-Feature allows you to adjust the fire to meet your every mood. Via the Fire Connects-App, you set the light intensity and color to any personal preference. The Moonlight-Feature gives full range of the RGB spectrum, so you are in total control.



Our Products | Ekko G L 60/14-19 | Our Products



#### Ekko G L 60/14-19

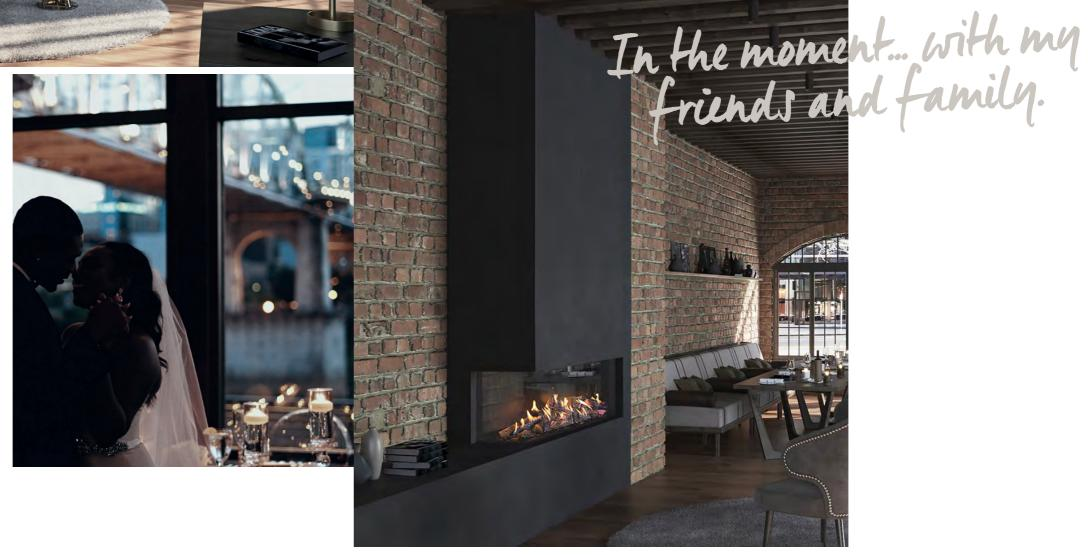
In the coziest of ways, the fire transforms the restaurant into an intimate, warm and inviting atmosphere. Spending the evening in front of the fireplace with friends, losing all track of time.

## Drawing us together

L-shaped corner models give the fire more dimension, more connection, opening the view to intimate spaces. The visual angle at which the fire enters the room is increased, so that more people can enjoy the fire together.

#### Second burner function

The second burner function gives you more control over your fire. The control range in heat output and energy absorption is nearly doubled. Coupled with the ECO mode, the second burner allows you to perfectly match the fire output and visual dynamics to your needs.



Our Products | Ekko G R 60/14-19 | Our Products

## **Memory lane**

Safety for all is not just a goal, but a matter of course at Camina & Schmid. Our safety stewardship applies to our family of employees, the products we manufacture, and the services we provide.

#### Trust and safety

Safety is everything. Minimal energy for start-up, protective cross lighting, double glass barrier with heat-resistant/reflective inner pane, and safety glass outer pane. Double flame guard and oversized pressure relief valves are only a few of the many Camina & Schmid gas fire safety specifications.




Safety, for those dearest to our hearts.



The feeling of comfort in warmth, health and safety. Something every grandparent wants, a safe place for their little ones to play and experience joy.

Our Products | Ekko G U 60/14-19 | Our Products



#### Ekko G U 60/14-19

The Ekko G U 60-19 fireplace by Camina & Schmid with a design aesthetic of wood, glass and steel, breathes cosmopolitan appeal into the living space.

## Nature's aesthetic gift

Three-sided view; fire shines through the large viewing area and frames the open room. Warmth and light radiate comfort to all around it.

#### Interior lining

With our product comes the opportunity to choose a special firebox lining. This is an important design feature, as it personalizes the room interior aesthetic.




Our Products | Interior lining | Our Products

## **Interior lining**

The rear and side walls of the combustion chamber can be lined in anthracite (matte) or ceramic black glass (gloss). The inner lining of ceramic glass reflects the flames and gives the combustion chamber more depth.


It's what's inside that matters.



Our Products | Lookbook | Our Products













Our Products | Model selection

### Model selection & technical Data

Our specially selected range offers six versatile models that offer plenty of room for creative license.

The focus remains on delivering the perfect fire experience at the highest technical level.







Lina G 30-24

-24 Lina G 36-28

Lina G 60-19







Ekko G L 60/14-19

Ekko G R 60/14-19

Ekko G U 60/14-19

Technical data		Lina G 30-24	Lina G 36-28	Lina G 60-19	Ekko G L 60/14-19	Ekko G R 60/14-19	Ekko G U 60/14-19
Input Maximum	Natural	24900 Btu/h	28350 Btu/h	43500 Btu/h	43500 Btu/h	43500 Btu/h	43500 Btu/h
	LPG	23900 Btu/h	26640.Btu/h	35600 Btu/h	35600 Btu/h	35600 Btu/h	35600 Btu/h
Input Minimum	Natural	11950 Btu/h	11950 Btu/h	20800 Btu/h	20800 Btu/h	20800 Btu/h	20800 Btu/h
	LPG	9900 Btu/h	9900 Btu/h	15400 Btu/h	15400 Btu/h	15400 Btu/h	15400 Btu/h
Nominal heat load	BTU/h	TBA	TBA	43700	43700	43700	43700
Operating range	BTU/h	TBA	TBA	16000-34000	16000-34000	16000-34000	16000-34000
Window width (a)	Inch	29	34	56	60	60	65
Window height (b)	Inch	25	27	19	19	19	19
Window depth (c)	Inch				14	14	14

### **Accessories**

Our accessories help you personalize the fireplace of your dreams. Interior linings, wood logs, air distribution systems and many control options help ensure your fireplace suits you perfectly.





Interior Lining: Ceramic black glass (gloss) – standard

Interior lining: Anthracite (matte) – optional





Ceramic logs – Oak

Ceramic logs – Birch



Made in Germany

#### Follow us on:









Camina & Schmid Inc. 80 Pine Street, 24th Floor New York, NY 10005, USA

www.camina-schmid.com